

÷ probe lockers



FORS

AC+IVE

 \bigtriangledown









۲








probe mobile shelving













вох

































Solutions for every environment

4-18







PROBE LOCKERS



MEETS BS 4680:1996

excluding size specification

Probe Lockers are designed and manufactured in the UK, conforming to BS 4680:1996 'Standard Duty' (excluding size specification), ISO 9001:2000 and Environmental Management System ISO 14001:2004 Probe products are also manufactured in accordance with the Health & Safety certification OHSAS 18001

PROBEFIREZERO Probe Steel Products are fire tested and approved in line with European Standard - EN 13501-1: 2007 +A1: 2009

SOLUTIONS WELL WORTH LOOKING INTO...

PROBE www.probe-manufacture.co.uk



FULL HEIGHT STEEL LOCKERS

STRONG AND SECURE

0

0

0

0

0

0

0

0

14

14

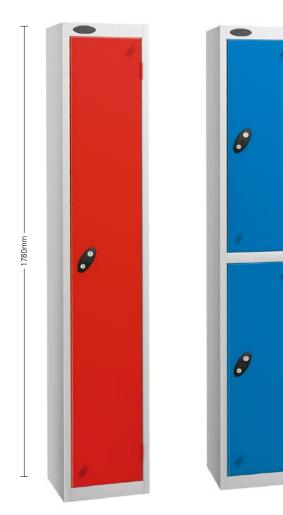
Stylish and secure storage solutions for your environment, lift the atmosphere with these bright and contemporary colours. Probe steel lockers are manufactured in the UK to the highest standards using **ACTIVECOAT** the high tech anti bacterial coating exclusive to Probe.

0

0

0





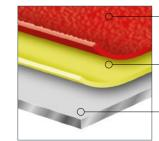












AC+IVECOAT

The hard wearing anti-bacterial powder coating for the most stringent hygienic environment.

IRON PHOSPHATE KEY COAT This anti-rust, key coat bonds to the steel in readiness for the final active coating.

PREPARED STEEL SURFACE Chemical cleaning ensures an ideal surface for further coatings.

PROBE STANDARD COLOURS - WWW.PROBE-COLOURS.CO.UK

All Lockers are powder coated with **ACTIVECOAT** exclusive to Probe.

• = LOCKER DOOR COLOUR



Please note that due to printing restrictions colours represented may differ from original product. We recommend you request a colour swatch before ordering.



PROBE AUTUMN COLOURS - These colours are available, from stock, for 305mm wide lockers, other sizes may increase lead times. All Lockers are powder coated with **ACTIVECOAT** exclusive to Probe.

NEW

• = LOCKER DOOR COLOUR



Please note that due to printing restrictions colours represented may differ from original product. We recommend you request a colour swatch before ordering.







100% pewer or støre

These device charge and store lockers are only available with white body and red, blue, white or orange doors.

See pages 22-25 for full range.



CLEAN ENVIRONMENT STEEL

Keeping clean garments and soiled work overalls separate can often be a problem. The Clean and Dirty Locker solves this by providing a centre partition with a double coat hook to either side. Identical in overall size, the Uniforms Locker has three handy shelves to one side of the partition.





CLEAN & DIRTY LOCKER



CLEAN & DIRTY LOCKER Complete with full width internal top shelf 305mm high, vertical centre partition and two double coat hooks.

WIDTH 460mm DEPTH 460mm TOP COMPARTMENT HEIGHT 305mm





UNIFORM LOCKER



UNIFORMS LOCKER Complete with full width internal top shelf 305mm high, vertical centre partition, double coat hook and a further three half width shelves.

DEPTH 460mm TOP COMPARTMENT HEIGHT 305mm

TWO PERSON LOCKER USER 1 USER 2 **FULL WIDTH TOP** COMPARTMENT 0 PER PERSON **COMMON KEY** TO BOTH COMPARTMENTS HANGING SPACE WITH **DOUBLE COAT HOOK PER PERSON** USER 1 USER 2 2



TWO PERSON LOCKER Provides two sections per user

with a common key to fit both. One, 180mm high, full width compartment at the top of the locker and a vertical compartment fitted with a double coat hook.

WIDTH 460mm DEPTH 460mm TOP DOOR HEIGHT 180mm









TWIN LOCKER



TOP SHELF PER PERSON

SLIM HANGING SPACE WITH DOUBLE COAT HOOK PER PERSON

USER 1 USER 2

TWIN LOCKER

Each compartment comes with 305mm high internal top shelf and a double coat hook.



NON STANDARD SIZES

These larger lockers are ideal for storing bulky items of protective clothing or uniforms safe and secure.

GARMENT HANDLING



HI CAPACITY LOCKER





ADJUSTABLE HANGING SHELF

HI CAPACITY HEIGHT 1780mm WIDTH 610mm DEPTH 460mm

ADJUSTABLE SHELF



POLICE LOCKER

The Probe Police Locker is designed specifically to accommodate personal body armour and each compartment includes a top shelf and double coat hook.

> WIDTH 460mm DEPTH 550mm





GARMENT DISPENSERS

A single service door provides access to all the inner compartments of these Garment Dispensers enabling the distribution of clean garments, towels etc. Individual compartments remain secure and require keyed access.





This 'post box' style locker is for the hygienic collection of soiled garments. All Probe steel lockers are coated with **ACTIVECOAT** the high tech anti bacterial coating exclusive to Probe.









SINGLE SERVICE DOOR Allowing access to all inner compartments.



INDIVIDUAL ACCESS All compartments have a unique key for individual user access.





SMALL COMPARTMENT LOCKERS

When space is at a premium these Multi Compartment Lockers offer greatly increased compartments for the Locker footprint. They can be the perfect solution to storing personal effects, electronic devices like phones and laptops or just about anything you need to lock away.

SNALL BUT MIGHTYGHTY



KEEP YOUR VALUABLES SAFE

SEE PAGES 4 AND 5 FOR COLOUR OPTIONS





1 FULL HEIGHT 16 COMPARTMENT

This full height small compartment locker from probe offers efficient use of space when storing small items like keys, phones and wallets.

SIZE HEIGHT 1780mm WIDTHS 305 & 380mm DEPTHS 305, 380 & 460mm COMPARTMENT CLEAR ENTRY HEIGHT 90mm

WALL MOUNTED OR STACKABLE

2 MINIBOX 8 DOOR SLIM

This Locker has EIGHT individual compartments and can be wall mounted or stacked to create a wall of handy sized compartments.

SIZE HEIGHT 410mm DEPTH 900mm DEPTH 230mm CCMPARTMENT CLEAR ENTRY WIDTH 155mm HEIGHT 155mm

3 PERSONAL EFFECTS WALLET LOCKER

This slim wallet locker from probe offers convenient safe storage of small items like keys, wallets and cameras. This locker comes with a sloping top as standard.



4 QUARTOS

Quartos have been designed for use individually, bolted together in blocks or to complement other locker combinations by acting as linking bridges or extra top lockers.



CLEAR ENTRY WIDTH 241mm HEIGHT 380mm

5 CUBE LOCKERS

Use these handy lockers as multi-purpose storage units. Offered in three standard sizes they are supplied pre-drilled for bolting together in blocks as needed.



COMPARTMENT CLEAR ENTRY 305³ CUBE 250mm 380³ CUBE 300mm 460³ CUBE 350mm

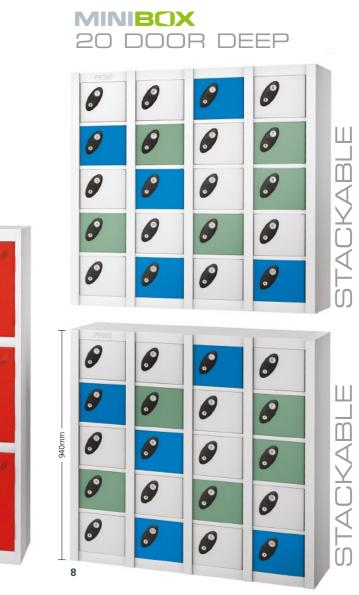
6 LOW LOCKERS

Low Lockers are ideal for nursery, infant and junior schools. Available in 1, 2 and 3 door versions. The Single Door Low Locker includes a top shelf and double coat hook.



PROBE





7 LOW ³/₄ LOCKER

The Low ³/₄ Locker fills the gap between standard low lockers and full height lockers.





8 MINIBOX 20 DOOR DEEP

This Locker has twenty individual compartments and can be stacked to create a wall of compartments.

SIZE HEIGHT 940mm WIDTH 900mm DEPTH 380mm

COMPARTMENT CLEAR ENTRY WIDTH 155mm HEIGHT 155mm

Lock types L and H are not compatible with this locker.

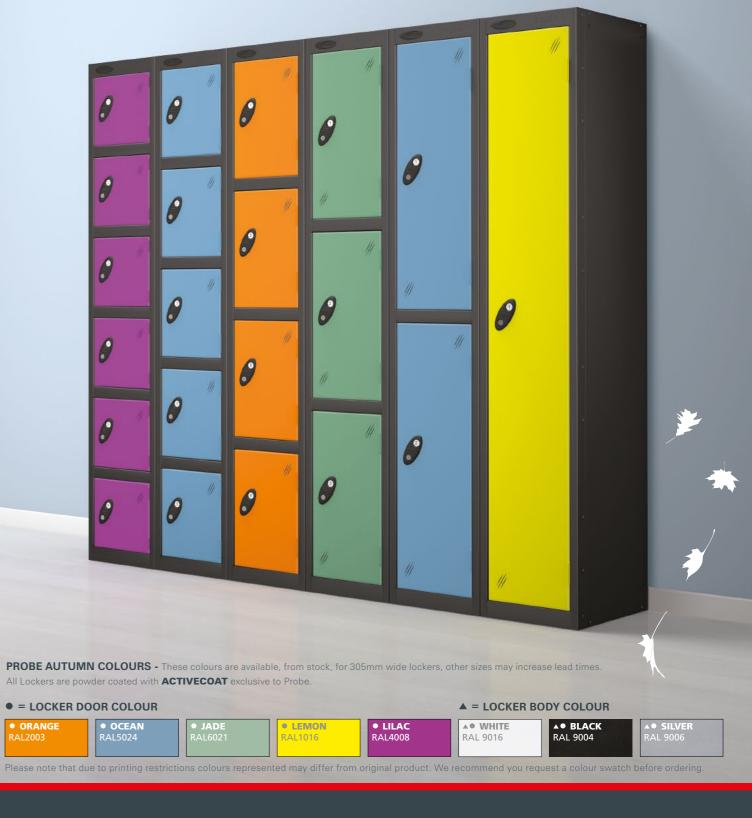
PROBE autumn colours

These great new colours have been introduced to give you even more choice. There are five fresh door colours to choose from and the choice of black, white or silver body colours. These lockers have all the same quality features as the existing Probe range so you can be sure of a long lasting storage solution.

- **O AIR VENT SYSTEM ON EACH DOOR**
- **O WELDED INTERNAL DOOR STRENGTHENER**
- O 10 MICRO SPRUNG DISC LOCK









- **O 5 KNUCKLE HINGES**
- **O** THROUGH FRAME LOCKING
- **O** SLOPING TOP OPTION

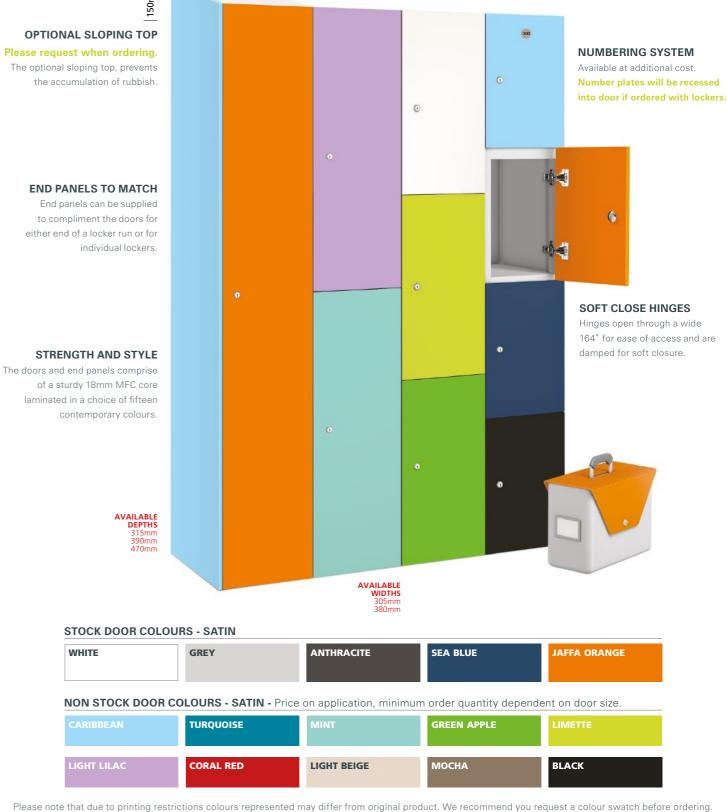






BUZZBOX

These sophisticated lockers add a new level of style to contemporary spaces, from office to school, retail to leisure. We offer these beautiful and durable satin finish doors to our sturdy steel body lockers, in 1,2,3 & 4 compartment options.



CARIBBEAN	TURQUOISE	MINT
LIGHT LILAC	CORAL RED	LIGHT BEIGE





TIMBERBOX MDF CORE DOOR STEEL BODY LOCKERS

Probe offer five durable timber effect finishes plus two single colours, to a standard steel body, in 1,2,3 & 4 compartment Lockers.







FREE ON-SITE ADVICE

AVAILABLE COLOURS

All steel components are powder coated with **ACTIVECOAT** exclusive to Probe. *Wood effect. Due to printing restrictions colours represented may differ from original product. We recommend you request a colour swatch before ordering.







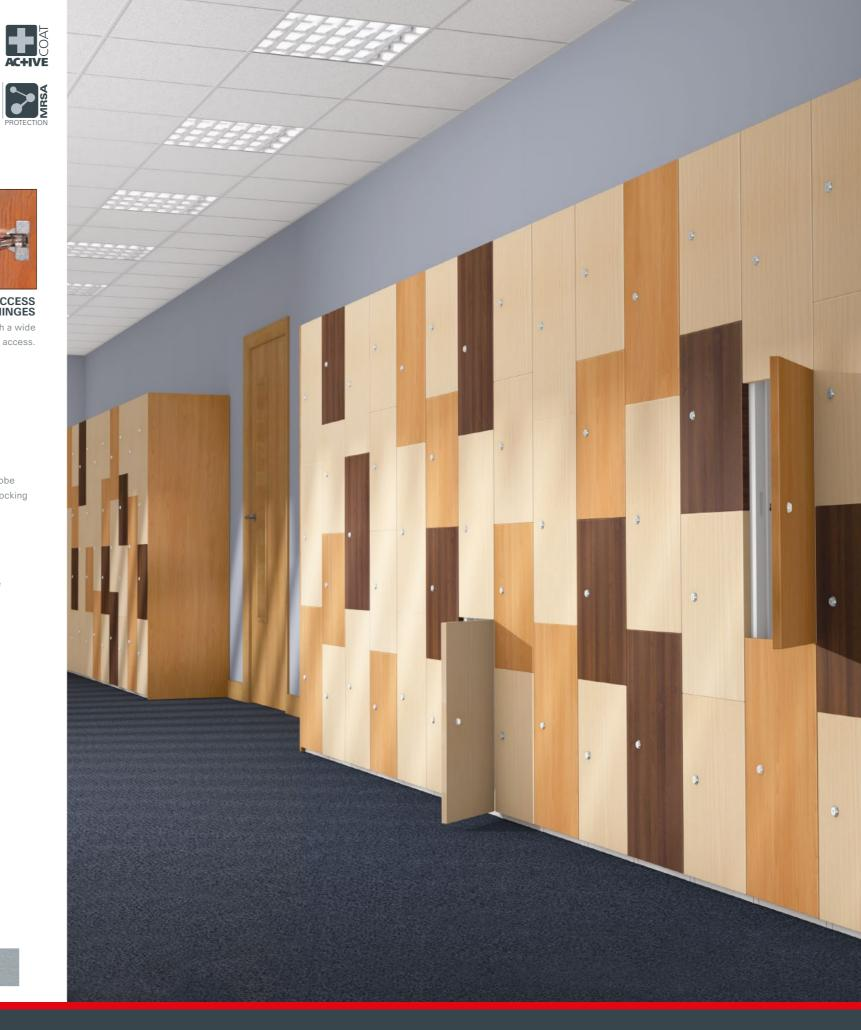
EASY ACCESS SOFT CLOSE HINGES Hinges open through a wide 164° for ease of access.

TIMBER* END PANEL Optional.

SECURITY These robust Locks from Probe offer the usual high quality locking mechanisms found in the rest of the range.

EASY ACCESS Hinges open through a wide 164° for ease of access.

*DURABLE TIMBER EFFECT FINISH with 2mm PVC edging.





0

۲

6



ttttt

SEE PAGES 38-39 FOR MORE CLOAKROOM OPTIONS



EDUCATION STORAGE

Probe have many years of experience surveying educational facilities then manufacturing, supplying and installing storage solutions into schools, collages and Universities across the UK.



- All doors secured by **solid sturdy hinges**
- **D** Robust and **sturdy construction**
- **D** A wide variety of locking solutions available (see pages 50-51 for details)

- NURSERY TO UNIVERSITY
- **D** Waterproof lockers available
- **D** Great range of sizes and styles
- All charging units are tested: BS 6396:2008* *Tested and passed using as a principle: BS 6396:2008

0

5







pewer or just store See pages 22-25 for full range

1. ULTRABOX PLASTIC

Ideal for wet or humid environments. Can be specified with additional weather sealing to make a waterproof locker suitable for outdoor use. SEE PAGES 26-29

....

2. STANDARD STEEL

Stylish and secure storage solutions, lift the atmosphere with these bright and contemporary colours. Probe steel lockers are manufactured in the UK to the highest standards using ACTIVECOAT the high tech anti bacterial coating exclusive to Probe. SEE PAGES 4-5

3. CHARGING

Probe offer a comprehensive range of charging and storage lockers for a variety of smart devices. There's a smart device solution to suit your needs. SEE PAGES 22-25



4. QUARTOS & CUBES

Use these handy lockers as multi-purpose storage units. They are supplied pre-drilled for bolting together in blocks or to complement other locker combinations by acting as linking bridges or extra top lockers

SEE PAGES 10-11

5. LOW

Low Lockers are ideal for nursery, infant and junior schools. The Single Door Low Locker, not pictured here, includes a top shelf and double coat hook.



6. LOW 3/4 LOCKER

The Low $^{3}/_{4}$ Locker fills the gap between standard low lockers and full height lockers.

6















7. SHOCKBOX

Probe offer their high quality steel lockers with 10mm solid grade laminate overlay and inset doors (overlay pictured).

SEE PAGES 30-33

8. ZENBOX ALUMINIUM

Probe Zenbox Aluminium lockers with solid grade laminate doors are the perfect choice for demanding, wet or humid environments such as Leisure Centres, Swimming Pools, Schools, Gyms, Spas, Health Centres and the NHS.

SEE PAGES 34-37



LAPBOX ch@rge or just st@re

Probe offer a comprehensive range of charging and storage lockers for a variety of smart devices. You can choose from powered or non-powered, mobile or static, there's a smart device solution to suit your needs.





Charging External **Depth** 525mm

1.1

1.1

1

1.

1.

charge and store all your devices confidently, safely and securely





Please note that due to printing restrictions colours represented may differ from original product. We recommend you request a colour swatch before ordering.



Features & benefits

- All available charging or non-charging/store
- **O** Great range of sizes and styles available
- All charging units are tested: BS 6396:2008*
- Doors secured by a **solid sturdy hinge**
- Robust and sturdy steel construction
- D Lock covers allow for numbering on every door for easy identification
- A wide variety of locking solutions are available (see page 50-51 for details)
- **D** Rear perforated panel for heat dissipation

*Tested and passed using as a principle: BS 6396:2008






four fresh door colours...

*Please consider the charging plug when ascertaining if your device will fit in the locker compartment



URS **BLUE** Similar to RAL 5019 \bigcirc RED Similar to BS 04 E53 $\overline{\bigcirc}$ Ũ RANGE \square \bigcirc WHITE \bigcirc RAL 9016 \square **BODY COLOUR WHITE**



TABBOX ch@rge or just st@re

Charging and storage lockers for smaller devices. You can choose from **powered** or **non-powered**, mobile or static, there's a smart device solution to suit your needs. All powered units are available with or without USB sockets. Windows are available on all units excluding single door options.





charge and store smaller devices such as phones, tablets, body cams etc.







Please note that due to printing restrictions colours represented may differ from original product. We recommend you request a colour swatch before ordering.





- All available charging or non-charging/store
- **O** Great range of sizes and styles available
- All charging units are tested: BS 6396:2008*
- Doors secured by a **solid sturdy hinge**
- Robust and sturdy steel construction
- D Lock covers allow for numbering on every door for easy identification
- A wide variety of locking solutions are available (see page 50 for details)
- **D** Rear perforated panel for heat dissipation

*Tested and passed using as a principle: BS 6396:2008



Non-charging/store External **Depth** 305mm



four fresh door colours...

*Please consider the charging plug when ascertaining if your device will fit in the locker compartment.



Charging External **Depth** 370mm




ocket	available



BODY COLOUR WHITE

VISION PANEL

Available at additional cost



ULTRABOX[®] PLASTIC LOCKERS

6

- ► NO ON-SITE ASSEMBLY
- ► VANDAL RESISTANT
- ► RUST PROOF

- ► 10 YEAR GUARANTEE[#]
- ► WATERPROOF*
- ► ANTI-BACTERIAL
- ONE PIECE DESIGN FOR A NEATER FINISH AND SPEEDY INSTALLATION

[†]Terms and conditions apply, for details see www.probe-manufacture.co.uk



MINI BOX

AVAILABLE COLOURS FOR ULTRABOX LOCKERS

DOOR COLOUR				BODY COLOUR
RED	BLUE	YELLOW	GREY	SPECKLED GREY
RAL 3020	RAL 5015	RAL 1028	RAL 7031	RAL 7047

3 DOOR


Please note that due to printing restrictions colours represented may differ from original product. We recommend you request a colour swatch before ordering.

2 DOOR



4 DOOR













ULTRABOX INCLUDES LOCKS TYPE 2 OR 3 Request lock type at time of ordering. See page 51 for lock options.







PC'

MRS,



FOOD

5







WATERPROOF SEAL, PLUG AND LOCK GASKET MAKES THE ULTRABOX PLUS FULLY WATERPROOF



WATERPROOF LOCK AND GASKET











WATERPROOF DRAIN HOLE PLUG

ULTRABOX PLUS INCLUDES WATERPROOF LOCKS TYPE 2 OR 3 Request lock type at time of ordering.

See page 51 for lock options.



SHOCKBOX

0

E

0

209

Ø

9

-0



.

•

•

.

•

•

•



SHOCKBOX laminate doors

Probe offer their high quality steel lockers with 10mm solid grade laminate overlay and inset doors (overlay pictured).





OPTIONAL SLOPING TOP PICTURED



NUMBERING SYSTEM Available at additional cost. Number plates will be recessed into door if ordered with lockers.

LOCK OPTIONS See pages 50-51 for a wide range of lock options.

HINGE SECURING PLATE This strong hinge incorporates an integral securing plate which clamps the door to the hinge giving added security.

HIGH SECURITY WELDED COMPARTMENT DIVIDER **INCORPORATING INTERNAL DOOR STOP AND SILL**

NEW 180° OPENING This strong hinge offers 180° wide opening.



AVAILABLE IN 1, 2, 3 AND 4 TIER



SOLID GRADE LAMINATE WITH FIRE CLASSIFICATION AVAILABLE AT ADDITIONAL COST

Tested for spread of flame across its surface and to classify the surface according to the test given in British Standard 476 : Part 7 : 1997. In accordance with the class definitions specified in the Standard, the test results show that the product tested has a Class One Surface Spread of Flame. Other fire classifications are available on request. For fire rated applications please contact your Probe distributor for information.

Formica and the Formica anvil device are registered trademarks of The Diller Corporation.



NEW 180° OPENING HINGE This hinge offers unparallelled levels of access to each compartment making full use of clear entry.









STOCK DOOR COLOURS Body colour will be supplied Silver.



NON STOCK COLOURS Subject to minimum quantity of 30 doors per colour. Hundreds of other colours available from alternative Laminate manufacturers.



Please note that due to printing restrictions colours represented may differ from original product. We recommend you request a colour swatch before ordering.





END PANELS TO MATCH THE DOORS

End panels can be manufactured to add on to the end of locker runs or to the side of each individual locker if required.

LOW	LIME	RED DYNASTY	ELECTRIC BLUE

к	BLUE GALAXY	TANGERINE	MAGFALL BEECH	BROOKS WALNUT
---	----------------	-----------	------------------	------------------

ZENBOX^{AL} aluminium ••

AOMAN SOLD

Probe Zenbox Aluminium lockers with solid grade laminate doors are the perfect choice for demanding, wet or humid environments such as Leisure Centres, Swimming Pools, Schools, Gyms, Spas, Health Centres and NHS.



Features & benefits

PROBE

- Aluminium body with reduced radius corners give full width shelf to back of locker.
- Aluminium shelves, fixed firmly into position
 adding rigidity to the locker
- Doors manufactured from **10mm Solid Grade Laminate**
- Suitable for wet, humid or dry environments
- A stylish solution with **plant on doors** giving a **flush finish** and no visible frames
- Heavy duty self-closing hinges engineered to prevent the doors opening across adjacent compartment
- A range of quality engineered locks available for wet, humid or dry environments - see pages 50-51
- All lockers are supplied fully assembled and can be nested side by side with no visible gaps
- Extruded aluminium frames engineered for added strength and stability



www.probe-manufacture.co.uk


ZENBOX^{AL} aluminium ^{AL}



ZENBOX^{AL} accessories

AVAILABLE IN 1, 2, 3 AND 4 TIER

Single and two tier doors subject to minimum quantity.



STOCK DOOR COLOURS Body colour will be supplied Silver



NON STOCK COLOURS Subject to minimum quantity of 30 doors per colour. Hundreds of other colours available from alternative Laminate manufacturers.

CREAM YELLOW	OZONE	DUSTY JADE	PEACOCK	BLUE GALAXY	TANGERINE	MAGFALL BEECH	BROOKS WALNUT
-----------------	-------	------------	---------	----------------	-----------	------------------	------------------

Please note that due to printing restrictions colours represented may differ from original product. We recommend you request a colour swatch before ordering.



from 25mm square aluminium section they are ideal for wet environments.

LOCKER SUPPORT STANDS - ALUMINIUM

ADJUSTABLE FEET All support stands come with

adjustable feet for sloping floors.



SEATS AND STANDS - ALUMINIUM

Colour coded Solid Grade Laminate seat and Aluminium framework form a bench seat in front of the locker, allowing full access to the locker. All units come complete with adjustable levelling feet.



ADJUSTABLE FEET All seats and stands come with

adjustable feet for sloping floors.

LOCKER SEAT PLINTHS



SLOPING TOP

Sloping tops are a good way of preventing litter, bags and other items being left on top of the lockers. The sloping top also makes cleaning easier. Sloping tops are essential in hygiene – sensitive applications such as the NHS or food preparation.



SOLID GRADE LAMINATE WITH FIRE CLASSIFICATION AVAILABLE AT ADDITIONAL COST

Tested for spread of flame across its surface and to classify the surface according to the test given in British Standard 476 : Part 7 : 1997. In accordance with the class definitions specified in the Standard, the test results show that the product tested has a Class One Surface Spread of Flame. Other fire classifications are available on request. For fire rated applications please contact your Probe distributor for information. Formica and the Formica anvil device are registered trademarks of The Diller Corporation.



Locker support stands raise lockers off the floor, reducing impact damage and making cleaning easier. Manufactured



Locker stand plinths are manufactured using 12mm Solid grade laminate (SGL) to match or contrast with the locker doors.



Locker seat plinths are manufactured using 12mm solid grade laminate (SGL) to match or contrast with the locker doors.



CONCEALED HINGE



SELF CLOSING HINGE



FLUSH FRAME FOR ZERO GAP

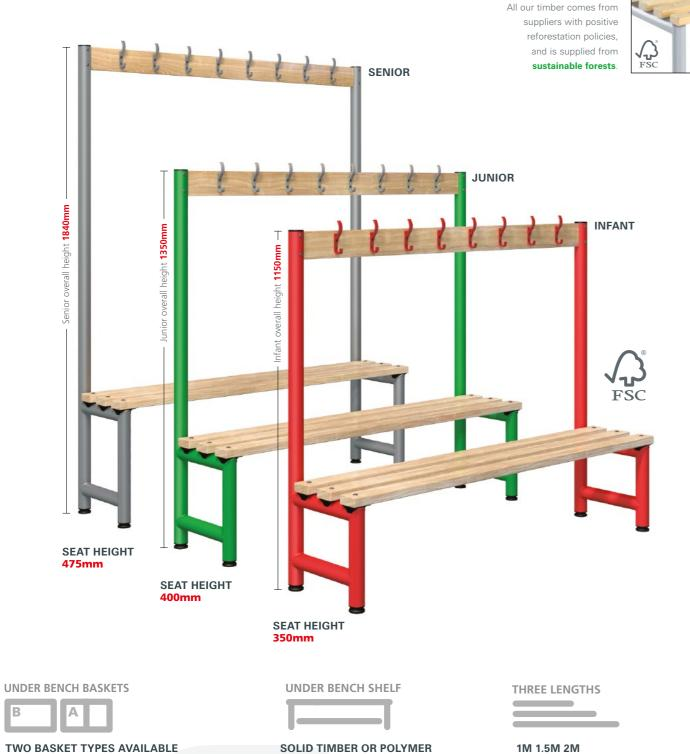


OPTIONAL INSET NUMBER PLATES Request when placing order.

PREMIUM CLOAKROOM

Probe offers this comprehensive range of easy install Cloakroom units to compliment its vast range of Lockers. A wide choice of options and accessories ensure you will find a solution for your environment. All units are available in a choice of six exciting colours to match your interior colour scheme.

SEE CLOAKROOM LITERATURE FOR THE FULL RANGE



Maximise storage space with these

robust under bench shelves.

C.

FOOD GRADE POLYMER SLATS

that go into all ACTIVECOAT powder

Manufactured with the same high performance anti-bacterial elements

coatings from Probe.

All unit lengths are available in

solid timber or food grade polymer.

SOLID TIMBER (ASH)

: 1 1 1 1 1 1 1 1

TYPE A

TYPE C

LOW SEAT

Single sided available with

polymer or timber slats.

111111111

WALL HOOK STRIP Both polymer and timber available.

TYPE B



Single sided available with polymer or timber slats.



HOOK BENCH Double sided available with polymer or timber slats.



Double sided available with polymer or timber slats.



Single sided available with polymer or timber slats and anti-theft hangers.

Units maybe supplied in component format including all necessary fixings (excludes wall and floor fixings). All sizes nominal. We reserve the right to alter design and specification without prior consent.



Ideal for individual under bench storage

keeping floors clear of clutter.

38









BENCH Double sided available with polymer or timber slats.



HOOK BENCH

TYPE G

Single sided available with polymer or timber slats. Shown with under bench shelf.





Double sided available with polymer or timber slats and anti-theft hangers.

EISURE LOCKERS DRY



SEE PAGES 4 AND 5 FOR COLOUR OPTIONS



OPTIONAL SLOPING TOP

Please request when ordering.

The optional sloping top, prevents the accumulation of rubbish and is available, on all standard 1780mm high lockers, at an additional cost.



CHANGING

Changing areas for leisure and sport need to be versatile to accommodate a wide range of activities - Probe Lockers will provide security for the user's belongings and equipment. Sloping Top Lockers, Locker Seats and Stands, Locker Stands and Freestanding Benches were designed for use in these areas.

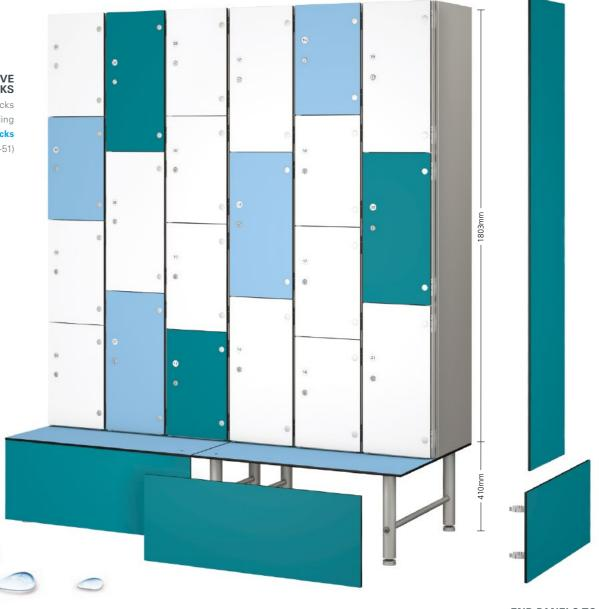


SLOPING TOP

Sloping tops are a good way of preventing litter, bags and other items being left on top of the lockers. The sloping top also makes cleaning easier. Sloping tops are essential in hygiene – sensitive applications such as the NHS or food preparation.

EXTENSIVE RANGE OF LOCKS A full range of locks

available including wet area locks (see pages 50-51)









END PANELS TO MATCH THE DOORS

End panels can be manufactured to add on to the end of locker runs or to the side of each individual locker if required.

RETAIL LOCKERS

ANTI STOCK THEFT

Probe have a long history in successfully supplying lockers to suit the retail sector. From clear view lockers to control stock theft to multi compartment pods to maximise available space Probe have the solution.

RETAIL SOLUTIONS













1 CLEAR DOOR

1

Clear Door Lockers offer complete in-locker visibility for the highest level of security. Incorporating a welded plinth between each compartment for added strength. Available in 2-6 door.

2 CLEAR VIEW

These Clear View Lockers offer a very sturdy and secure solution to those environments where high in-locker visibility is desired coupled with a high level of security. Incorporating a welded plinth between each compartment for added strength and security. Available in 1-6 door.

8

3 BRANDED

Stylish and secure steel lockers, branded in corporate colours*. Probe steel lockers are manufactured in the UK to the highest standards using ACTIVECOAT the high tech anti bacterial coating exclusive to Probe. SEE PAGES 4-5

3

2

0

*Subject to minimum quantity.

4 DEVICE CHARGING

Probe offer a comprehensive range of charging and storage lockers for a variety of smart

devices. There's a smart device

solution to suit your needs.

SEE PAGES 22-25

•••

...

•

-

From scanners to iPads, probe have a charging

5 SCANNER CHARGING

.

pewer

or just

støre

6

5

solution for the job. SEE PAGES 22-25

6 MEDICAL

Probe offer a full range of storage solutions tailored specifically for the safe keeping of medical supplies. Please request specific literature from your Probe dealer.







7 COLOUR CODED

Choose your company colours or just match your environment*. Probe steel lockers are manufactured in the UK to the highest standards using ACTIVECOAT the high tech anti bacterial coating exclusive to Probe. SEE PAGES 4-5

*Subject to minimum quantity.

8 PODBOX

These unique Locker Pods from Probe are designed to maximise compartment numbers in your locker room.

SEE PAGES 44-45

PODBCIX LOCKER POD®

For further details please request a Pod Brochure from your Probe dealer.



Even the standard locks feature a massive 3000 serial combinations - all exclusive to Probe.



The Hasp & Staple allows padlock fitting. Shank diameter: min 6mm, max 7mm (Padlock sold separately).



A simple and effective 4 digit combination lock.



OPTIONAL SLOPING CANOPY Prevents accumulation of rubbish. 200mm high.

ADDITIONAL VENTILATION

For those applications where

increased ventilation or visibility is desired.



SPACE SAVING



FEATURES & BENEFITS

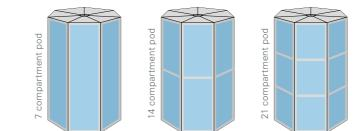
These unique Locker Pods from Probe Storage are designed to maximise compartment numbers in your locker room

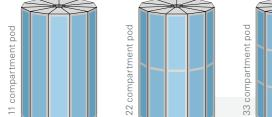


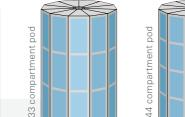
FEATURES & BENEFITS

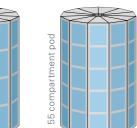
Strong robust construction providing many years of service













ROTATING BASE

This unique option allows the Locker Pod to be easily rotated through 360° allowing Pods to be positioned closer together

Incorporating inertia braking system.

Add 100mm to height of Locker Pod.

OPTION 360°

giving even more space.



PROBE



FEATURES & BENEFITS


Four locking styles available to suit your individual needs




FEATURES & BENEFITS

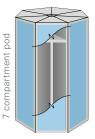
Available in 6 exciting door colours with a stylish silver body to brighten up your staff rooms







CLEAN & DIRTY Inc. top shelf & central divider



LOCKER ACCESSORIES

CLEAR ENTRY DIMENSIONS

LOCKER STANDS

Lockers are often used in areas where floors need frequent cleaning. Locker Stands provide maximum floor access. These Stands are manufactured to the same exacting standards as Probe lockers using 25mm square tube, all with adjustable feet. Available to suit any number of lockers.







LOCKER SEATS & STANDS

Two hardwood slats and metal framework form a bench seat in front of the locker, allowing full access to the locker. All units come complete with adjustable levelling feet.







ADDITIONAL SLOPING TOP

The additional sloping top is retro fit and prevents the accumulation of rubbish. This sloping top is available on all standard lockers.

OPTIONAL SLOPING TOP

Please request when ordering.

The optional sloping top, prevents the accumulation of rubbish and is available, on all standard 1780mm high lockers, at an additional cost.





150mm



DOUBLE COAT HOOK



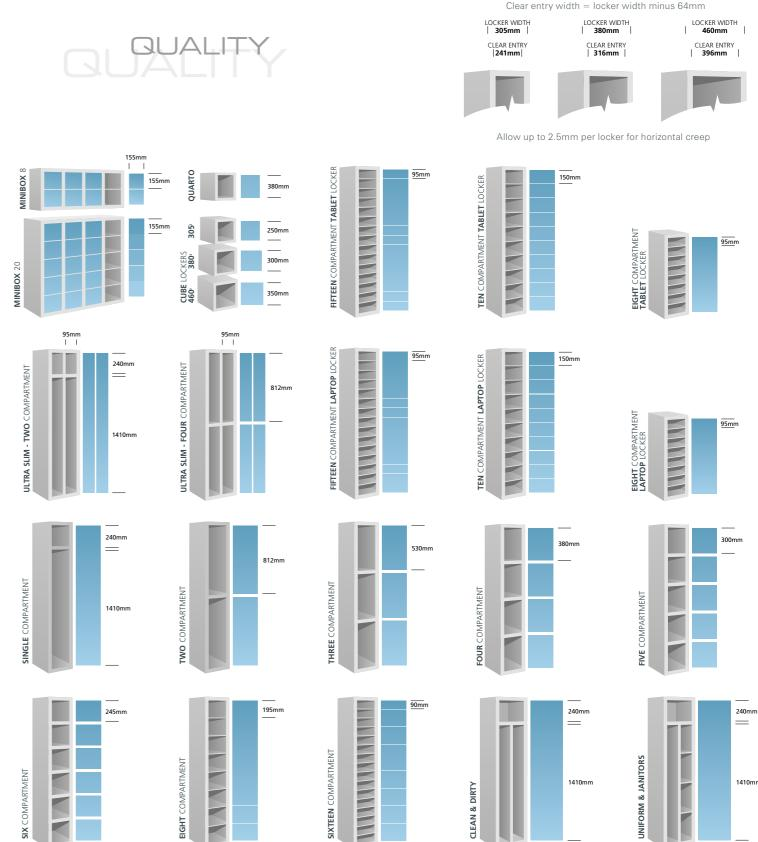


CAPTIVE HANGER



305mm

BENCH SEAT Freestanding Bench Seats are fitted with three hardwood slats. Frames robustly made from 38mm square tube and are offered in lengths of 610mm, 915mm, 1220mm and 1525mm. A full range of Probe cloakroom equipment is available.



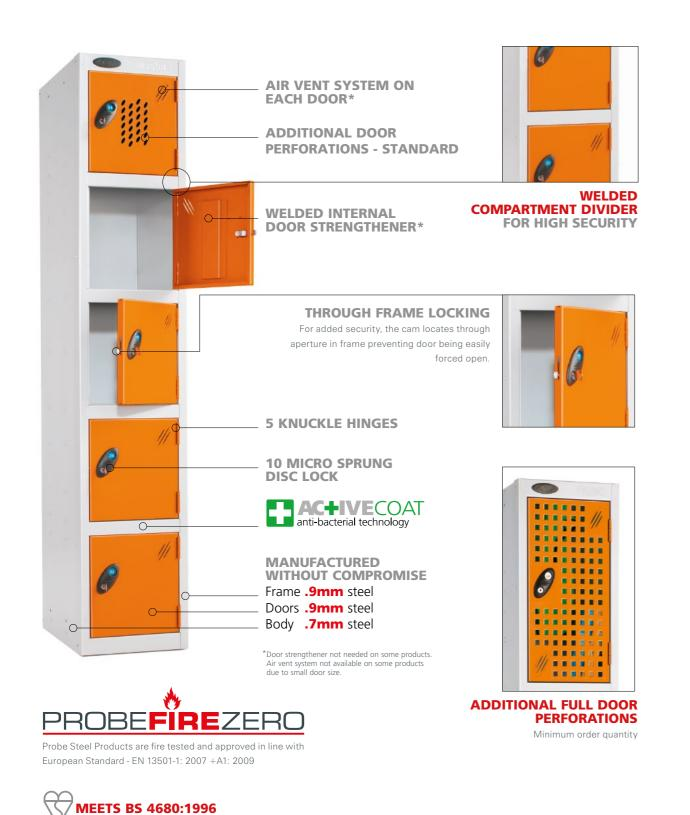
All sizes contained within this brochure are nominal. We reserve the right to alter design and specification of any product within this brochure without prior consent.

PROBE www.probe-manufacture.co.uk

Side shelves clear entry height: 330mm

NOMINAL CLEAR ENTRY WIDTHS

FEATURES & OPTIONS



STEEL LOCKER SPECIFICATION

MATERIALS

SECTIONS	STEEL	CONSTRUCTION
SIDES	0.7 mm cold rolled mild steel, specialist powder coated	Riveted
TOPS	0.7 mm cold rolled mild steel, specialist powder coated	Riveted
BASE	0.7 mm cold rolled mild steel, specialist powder coated	Riveted
BACKS	0.7 mm cold rolled mild steel, specialist powder coated	Riveted
SHELVES	0.7 mm cold rolled mild steel, specialist powder coated	Riveted
FRONT FRAME	0.9 mm cold rolled mild steel, specialist powder coated	Formed, welded then riveted to body
DOORS	0.9 mm cold rolled mild steel, specialist powder coated	All-round strengthened edge to form open box section
		with reinforcement

COATING

ALL STEEL SECTIONS ARE COATED WITH ACTIVECOAT ANTI-BACTERIAL POWDER COATING

AC+IVECOAT

- **√** 99.9% REDUCTION OF E-COLI & MRSA SUPER BUG
- ✓ INDEPENDENTLY TESTED
- **√** 100% SAFE TO HUMANS
- ✓ EFFECTIVE FOR THE LIFE OF THE COATING
- ✓ ACTIVECOAT IS AVAILABLE IN ALL **PROBE COLOURS**

ACTIVECOAT is a new, hard wearing, patent-protected powder coating containing elemental Silver ionically bonded into a bio-compatible ceramic material known as a Zeolite. This impedes the growth and migration of potentially harmful bacteria, mould, fungi, algae and more reducing the risk of cross-contamination from surface to surface. Especially suitable where stringent hygiene standards are required, such as health care, educational, catering and retail changing rooms.

MICROBIOLOGICAL TESTING

ACTIVECOAT has been tested by an Internationally recognised microbiological testing laboratory for antibacterial performance, against the most widely encountered and problematic organisms including the MRSA Super bug and E-coli. These micro-organisms suffered a 99.9% reduction in population.

THE EFFECTIVE LIFE OF ACTIVECOAT

Unlike anti-bacterial sprays and chemical disinfectant which rely on repeated use ACTIVECOAT contains anti-bacterial agents uniformly distributed throughout the coating therefore antimicrobial efficacy will continue for the life of the coating.

PROBE PRODUCTS

All Probe products come as standard with ACTIVECOAT anti-bacterial powder coating. In addition, all plastic components used in the manufacture of Probe products incorporate a silver based anti-bacterial agent.

ANTIMICROBIAL TECHNOLOGY

THE BIOMASTER IONS INTERUPT ENZYME PRODUCTION STOPPING THE CELL PRODUCING ENERGY

- **BIOMASTER INTERRUPTS THE CELLS DNA** PREVENTING REPLICATION

BIOMASTER BINDS TO THE CELL WALL **PREVENTING GROWTH**



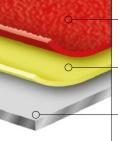


cluding size specification





- X ASPERGILLUS NIGER **✗** STAPHYLOCOCCUS AUREUS (MRSA Super Bug) **X** PSEUDOMONAS AERUGINOSA **X** STREPTOCOCCUS
- **X** ESCHERICHIA COLI (E-coli)



AC+IVECOAT

The hard wearing anti-bacterial powder coating for the most stringent hygienic environment.

- **IRON PHOSPHATE KEY COAT** This anti-rust, key coat bonds to the steel in readiness for the final active coating.
- PREPARED STEEL SURFACE Chemical cleaning ensures an ideal surface for further coatings.

DRY ENVIRONMENT LOCKS

*Included in locker price. Request lock type at time of ordering.



PROBE CAM LOCK*

Even the standard lock has a micro sprung 10 disc lock featuring a massive 3000 serial combinations - all exclusive to Probe. Two keys are included with each standard lock.





RADIAL PIN LOCK - 10,000 COMBINATIONS

This Radial Pin Lock is designed for greater levels of security. Two keys are included with each lock.





DIGITAL COMBINATION LOCK 40,000 COMBINATIONS

- O Emergency access using service key
- O Simple to program
- O Batteries last up to 50,000 operations
- O Single user supplied as standard
- O Multi user option available (specify when ordering)
- **O CAN BE USED HORIZONTALLY** Subject to minimum order quantity. Specify when ordering.



HASP AND STAPLE* Attractive design allowing easy use of padlock fitting. Shank diameter maximum 7mm and minimum 5mm. Padlock sold separately.

REPLACEMENT HASP & STAPLE

This Hasp & Staple is available to purchase separately if you need to change your existing lock.



RE-PROGRAMMABLE COMBINATION LOCK TYPE K-W Extremely tough and fits existing Probe metal or SGL doors. Re-programmable and easy to operate. 10,000 possible combinations, set and easily changed by users using Override

Key, sold separately.

Σ

ЪЩ



SAFE AND

DESIGN

SECURE BY

NEW RE-PROGRAMMABLE COMBINATION LOCK User Re-programmable

An effective 4 digit code combination lock with 10,000 possible combinations, making losing keys a thing of the past. Suitable for multi user applications. Master override key sold separately.



DUAL COIN/TOKEN RETURN/RETAIN These locks are available with coin denominations £/€ or tokens, for

either return or retain







40,000 COMBINATIONS O Emergency access using service key O Simple to program

6 Ш

PROBE CAM LOCK*

- O Batteries last up to 50,000 operations

DIGITAL COMBINATION LOCK

- O Single user supplied as standard
- O Multi user option available (specify when ordering)
- **O CAN BE USED HORIZONTALLY** Subject to minimum order quantity. Specify when ordering.

WET ENVIRONMENT LOCKS

These locks are suitable for wet environments and are available on both ULTRABOX Plastic lockers and **ZENBOX** Aluminium lockers.







Even the standard lock has a micro sprung

10 disc lock featuring a massive 3000 serial

combinations - all exclusive to Probe. Two

keys are included with each standard lock.

2

HASP AND STAPLE* fitting. Shank diameter maximum 7mm and minimum 5mm. Padlock sold separately.

REPLACEMENT HASP & STAPLE This Hasp & Staple is available to purchase separately if you need to change your existing lock.



THE RFID KEYLESS DIGITAL **COMBINATION LOCK**

This lock provides contact less RFID locking and can be used independently or paired with existing wireless systems. Simple to upgrade existing installations and compatible with most wireless standards including RFID and NFC, the lock comes with a wide range of accessories and options.

CAN BE USED HORIZONTALLY Subject to minimum order quantity. Specify when ordering.

Images may differ from items supplied, functions will be equivalent. We reserve the right to alter the design and specification of any product on this page without prior consent

THE RFID KEYLESS DIGITAL

locking and can be used independently

or paired with existing wireless systems.

Simple to upgrade existing installations

This lock provides contact less RFID

and compatible with most wireless

standards including RFID and NFC,

accessories and options.

Specify when ordering.

the lock comes with a wide range of

CAN BE USED HORIZONTALLY

Subject to minimum order quantity.

COMBINATION LOCK













Attractive design allowing easy use of padlock



NEW RE-PROGRAMMABLE COMBINATION LOCK User Re-programmable

An effective 4 digit code combination lock with 10,000 possible combinations, making losing keys a thing of the past. Suitable for multi user applications. Master override key sold separately.





DUAL COIN/TOKEN RETURN/RETAIN These locks are available with coin denominations £/€ or tokens, for either return or retain.



Images may differ from items supplied, functions will be equivalent. We reserve the right to alter the design and specification of any product on this page without prior consent.